



# MARINE LIFE WITHOUT FOOTPRINTS

Oil sludge and garbage incinerators for the marine and offshore Industries

. .

# Why incinerate?

- Incineration at high temperatures is eco-friendly, giving the "Clean-Ship"-notation.
- Lack of Port Reception Facilites is not a problem.
- No costs for discharging sludge oil and garbage.
- No storage of waste giving odours, garbage drain water and requirement for cold storage.
- Crew are no longer tempted to illegally dispose of solid waste over the side, or sludge oil via a "magic pipe", risking the Captain's or their own imprisonment as well as huge fines for the Owner.

# A committed partner

Atlas Incinerators A/S specialises in plants for incinerating oil sludge and waste from ships and offshore installations. We have delivered more than 8000 plants worldwide, and our expertise includes effective technical solutions and full service, all of which have put us among the world's leading suppliers of marine incinerators. Our incinerators come with type approvals from all internationally recognised ship classification societies.



Type approval from all internationally recognised ship classification societies

### Global network

Atlas Incinerators is a worldwide enterprise with production facilities in Denmark and China as well as licence production in Korea. Our head office is located in Denmark and we have an international network of agents representing us in over 30 countries.

# Efficient waste handling

With an incinerator on board, all waste can be incinerated at sea be it sludge, lubricating oil or household waste, thereby reducing sea pollution.

### An active partner

Atlas Incinerators is your guarantee of efficient waste incineration throughout the life of your incinerator. As your dedicated business partners we supply crew training, training DVDs, and operating manuals and place local service centres, spare part centres and service technicians at your disposal.



# Atlas Incinerators offers many unique advantages

### Easy installation

- Flue gas fan is not required. A fan is both inconvenient and expensive since it requires extra installation and frequent maintenance. The Atlas Incinerator exhaust draught air ejector principle eliminates the need for a flue gas fan and is a simple and efficient solution that reduces operation shutdowns and maintenance costs.
- Only one sludge oil mixing tank is required, a separate water settling tank is not necessary.
- Compact complete unit comprising all parts such as pumps and fans etc.
- Can be delivered skid-mounted or containerised in order to ease installation of the equipment at shipyards or on board vessels. Our solutions include incinerators with tanks and all interconnecting piping and cabling supplied on a common base frame or in a container.

# Efficient operation

- **Burning oil with up to 50% water content.** The sludge treatment tank with its emulsification and comminution system makes it possible to burn sludge oil with a water content of up to 50% without pilot fuel and without repeated flame failures. Cutting blades ensure that any solid particles will be comminuted and burned with the sludge oil.
- Simultaneous incineration of oil sludge and solid waste. Atlas Incinerators can co-incinerate solid waste and oil sludge. Prompt waste incineration is hygienic and eliminates the need for waste storage on board.
- Non back-firing sluices are available in three sizes holding waste sacks of 30, 70 and 120 l, respectively.
- Draining the sludge oil tank is not required.
- Sludge burner with no moving parts reduces maintenance work.
- Self cleaning strainer in the sludge line.
- No maintenance work required on flue gas fan.
- Long lasting castable refractory lining.
- 24-hour operation.

### Minimising environmental impacts

- Incinerators from Atlas Incinerators A/S are designed to meet all the latest and strict emission requirements from IMO (The International Maritime Organisation).
- The unique 3 chamber incinerator helps minimise emissions a truly environmental solution to ship waste disposal
- Long retention time in the afterburning chambers secures emissions well below IMO requirements.
- Diesel oil consumption only for heating up the incinerator.

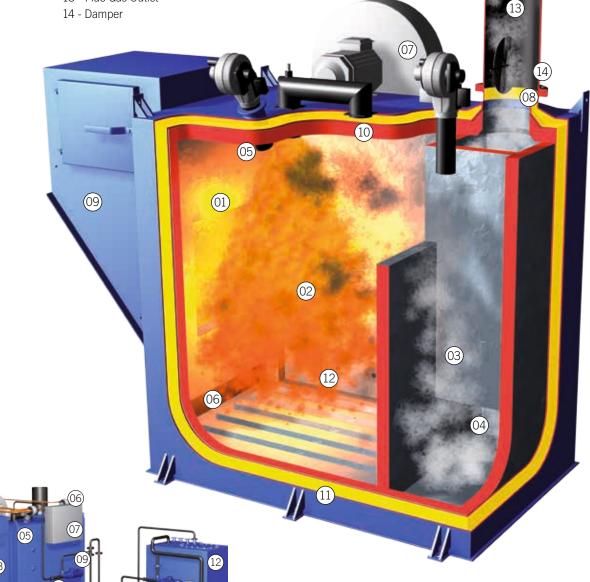


PLC display facilitating the monitoring of sludge oil combustion

# **Components Overview**

- 01 Charging Door
- 02 Combustion Chamber
- 03 Afterburning Chamber
- 04 Second Afterburning Chamber
- 05 Oil Burner with Built-in Pump
- 06 Ash Cleaning Door
- 07 Air Blower

- 08 Induced Draught Air Ejector
- 09 Sluice for Solid Waste
- 10 Sludge Burner
- 11 Double Wall for Air Cooling
- 12 Combustion Air Inlets
- 13 Flue Gas Outlet



01

- 01 Diesel Oil Tank
- 02 Ash Cleaning Door
- 03 Hot Loading Sluice
- 04 Air Blower
- 05 Primary Oil Burner
- 06 Secondary Oil Burner
- 07 Control Panel
- 08 Sludge Dosing Pump
- 09 Self-Cleaning Strainer
- 10 Circulation Pump
- 11 Mill Pump
- 12 Oil Sludge Mixing Tank

# Safe and efficient incineration

The Atlas Incinerator unique three-chamber design is one of the many reasons that we easily meet the construction regulations and rigorous emission rules issued by the IMO. Extra combustion air is injected into the afterburning chambers, destroying all unburned particles. The extra air flow prevents any unburned particles or flames from escaping from the incinerator and entering the chimney.

All chambers are protected by high-temperature castable lining.

# Oil Sludge/Liquid Waste

The Oil Sludge Mixing Tanks are designed for comminution and agitation of the contents giving full access for: Oil sludge from separators, oil water separator, bilge water, sewage, black and grey water. No pilot fuel is required when the water content is below 50%.

### Integrated system for solid waste

Our plants simultaneously incinerate solid waste and sludge oil without readjusting the plant. Our sluices are designed as double-door sluices, i.e. non back-firing sluices. Sluices are available in three sizes holding waste sacks of 30, 70 and 120 l, respectively. For offshore platforms and vessels with large volumes of solid wastes, we can supply plants for incinerating solid wastes only.

### Safety and testing

Electronic monitoring includes a number of safety systems to prevent overheating, backfiring and operation-related risks, etc.

All our incinerators are function-tested and tested at peak load before delivery.

- MED (EC type Examination Certificate ensuring IMO requirements are met, issued by DNV)
- USCG Approval

and are type approved by:

- ABS RMRS
- GL NKK
- DNV BV
- CCS

Since starting business in 1974, we have met the standards required by:

- Lloyds Register of Shipping
- Croatian Register of Shipping
- RINA
- KR
- See Berufsgenossenschaft

- and many other agencies



Self-cleaning strainer in the sludge line



Maintenance-free sludge burner of own design without any moving parts

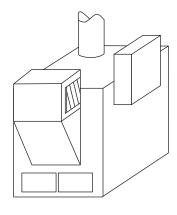
# Waste Bags from

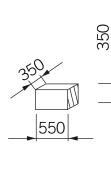
The air cooled waste sluice allows plastic bags to be used without any problems of plastic melting in the sluice.



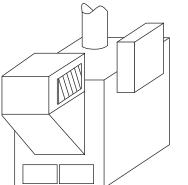
# **30 litres to 120 litres**

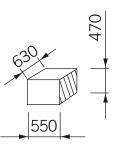
Volume of waste sluice

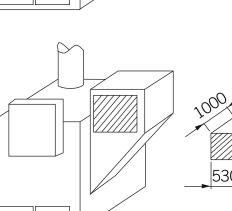


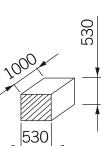


WS - Waste sluice (standard) For type 200, 400, 600, 800, 1200 For approx. 30 I waste bags









XL WS - Extra Large waste sluice For type 1200, 1500, 2400 For approx. 120 I waste bags

B WS - Big waste sluice

For approx. 70 I waste bags

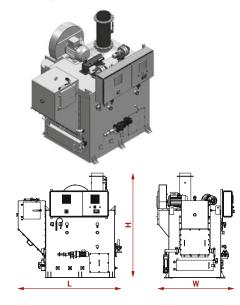
For type 400, 600, 800, 1200, 1500, 2400

Feeding door



Primary blower - Flue gas fan is not required

# Top outlet

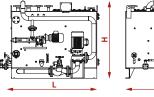


# Alternative outlets



# Sludge Oil Mixing Tank







# Capacities from 2

INCINERATORS	ATLAS 200 SL WS P	ATLAS 400 SL WS P	ATLAS 600 SL WS P
Data			
Combustion Capacity (kW)	209	465	581
Combustion Capacity (kcal/h)	180.000	400.000	500.000
Combustion Capacity Solid Waste IMO waste specification	40 kg/h max. 160 kg/24 hours	70 kg/h max. 280 kg/24 hours	100 kg/h max. 400 kg/24 hours
Combustion Capacity Liquid Waste (IMO standard is 20% water content)	20 I/h at 0% water content 24 I/h at 20% water content 40 I/h at 50% water content	42 I/h at 0% water content 53 I/h at 20% water content 84 I/h at 50% water content	50 I/h at 0% water content 66 I/h at 20% water content 100 I/h at 50% water content
Standard waste sluice (for 30 l bag) Dimensions L x W x H (mm)	1830 x 1884 x 2150	2823 x 1898 x 2096	2481 x 1806 x 2457
Big waste sluice (for 70 l bag) Dimensions L x W x H (mm)		2716 x 1806 x 2457	2716 x 1806 x 2457
XL waste sluice (for 120   bag) Dimensions L x W x H (mm)			
Weight approx (kg) with standard waste sluice	3200	3700	5000

#### Incinerator combination possibilities

- S Solid waste
- L Liquid waste
- WS Waste Sluice (hot loading sluice)
- P PLC Controlled Unit (Standard on all incinerators for liquid oil waste)
- M Integrated mixer tank (if water content in sludge exceeds 50%)

TANKS	Sludge Oil Mixing Tank		
Data	500	1200	2600
Capacity (m <sup>3</sup> )	0.5	1.2	2.6
Dimensions L x W x H (mm)	1205 x 748 x 1660	1802 x 1130 x 1362	2302 x 1330 x 1682
Empty weight approx (kg)	500	700	1000

#### Types of heating for Sludge Oil Tank

- S Steam heated
- T Thermal Oil heated
- E Electric heated

#### SUBJECT TO CHANGE WITHOUT NOTICE

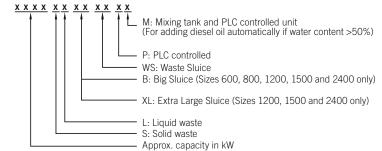
# 00 to 2400 kW

ATLAS 800 SL WS P	ATLAS 1200 SL WS P	ATLAS 1500 SL B WS P	ATLAS 2400 L P
814	1163	1500	2326
700.000	1.000.000	1.290.000	2.000.000
100 kg/h max. 400 kg/24 hours	230 kg/h max. 920 kg/24 hours	230 kg/h max. 920 kg/24 hours	230 kg/h max. 920 kg/24 hours
70 I/h at 0% water content <b>95 I/h at 20% water content</b> 140 I/h at 50% water content	100 l/h at 0% water content 135 l/h at 20% water content 200 l/h at 50% water content	129 l/h at 0% water content 170 l/h at 20% water content 258 l/h at 50% water content	200 l/h at 0% water content 263 l/h at 20% water content 400 l/h at 50% water content
2898 x 1990 x 2842	3358 x 2138 x 2872		
3106 x 1990 x 2842	3544 x 2138 x 2872	4045 x 2803 x 3000	5300 x 2803 x 3200
	2997 x 2686 x 2872	4045 x 2833 x 3000	5300 x 2833 x 3200
6100	7000	9500	13000



Safety devices prevent unintentional opening of doors

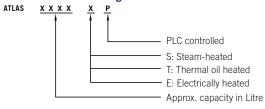
#### How to order: Atlas Incinerators ATLAS



Example: Atlas 800 SL BWS M: Atlas (800 kW). For incineration of both solid and liquid waste. Equipped with Big Waste Sluice and Mixing tank.


	Diesel Oil Tank		
4000	300	600	
4.0	0.3	0.6	
2100 x 1813 x 1670	737 x 550 x 1430	987 x 700 x 1430	
1500	180	260	

#### How to order: Atlas Sludge Tanks



Example: Atlas sludge tank 1200 S P:

Atlas sludge tank, 1200 Litre, Steam-heated, PLC controlled



# Save space and installation costs

# Atlas containerised incinerators



If a new ship has not been designed with an incineration plant, Atlas Incinerators can supply a simple containerised solution. The container is placed on deck and just needs connecting to the ship's installations. On delivery the container is complete with all installations. It has been tested and is ready for operation and use on site.

Depending on the size of the plant, incinerators will be delivered in a 10' or 20' ISO container, or in dimensions matching the space available.

# Standard equipment on containerised solutions

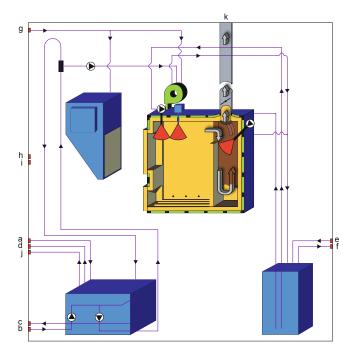
- Incinerator
- Sludge Oil Mixing Tank
- Diesel Oil Tank
- Lighting System
- CO2 or Water Mist Fire Fighting Equipment
- Ventilation
- Chimney
- External Emergency Switch
- Manifolds for external piping connections and Brattberg cable penetration

### Options for containerised solutions

- Air compressor
- Emergency escape door
- Generator
- Separate Funnel (onshore installations only)
- Weatherization for polar and desert conditions
- Customised solutions:

For example 10', 20', 40' or  $2 \times 20'$  side by side, with the possibility for extension modules to meet clients specific space available.

# Container Connections



### Connections:

- a Sludge Oil Inlet
- b Steam Inlet
- c Condensate Outlet
- d Sludge Oil Tank Ventilation
- e Diesel Oil Inlet
- f Diesel Oil
- Tank Ventilation
- g Compressed Air Inlet
- h Electrical Power Supply
- i Emergency Switch
- j Overflow Outlet
- k Funnel



Complete containerised solutions including fire fighting system

# **Easy installation**



# - Plug & Play

If a plant is to be installed below deck, a skid-mounted solution from Atlas Incinerators is a rational, easy-to-install choice. It cuts installation time and ensures correct mounting and function. On delivery the plant has been tested and is ready for use on site.

# Standard equipment on skid-mounted solutions

- Incinerator
- Sludge Oil Mixing Tank
- Diesel Oil Tank

Supplied with all interconnecting piping, electric cabling and necessary components mounted on a common base frame.

# Options for skid-mounted solutions

- Air Compressor
- Separate Funnel (onshore installations only)



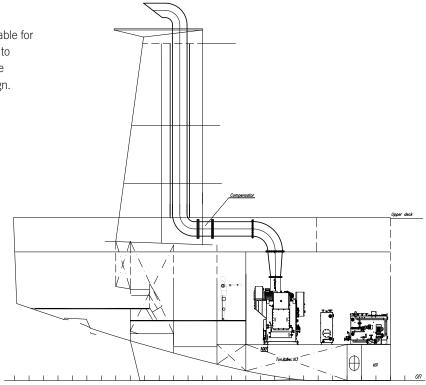


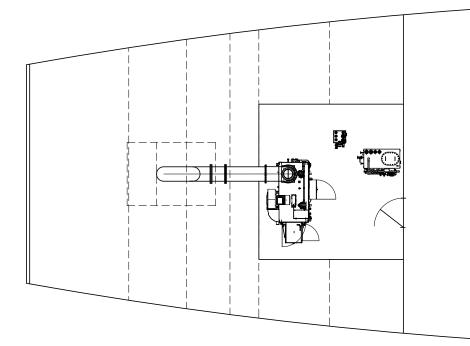
Mill pump ensuring comminution of any solid particles

# Full support from the design stage the life of the ship

### Design guidance

We have nearly 40 years experience, which is available for planning of your installation. Please do not hesitate to contact us if you have any questions concerning the installation of incinerators or tanks and funnel design.





# and throughout

### Reliable service and spare parts supply

With an Atlas incinerator you get a thoroughly tested and well-documented straightforward and efficient plant.

Atlas Incinerators will provide back-up throughout the life of your incineration plant. Our after-sales service is staffed with competent people who answer our hotline service phones and handle your spare part orders.

Selected service centres throughout the world are staffed with technicians who will remedy any incineration problems on board your ship. Our travelling technicians will assist with commissioning and help in case of complex operation problems.

We have all standard parts in stock and our service centres also stock parts.

Atlas Incinerators is the sole supplier of spare parts for ASWI, Vesta, Maxi, ATLAS and Hyundai-Atlas incinerators, and we have the original documentation necessary for delivering spares for units dating back to 1974 when the first incinerators were installed.

### Installation and user manuals

All units are supplied with an installation, instruction and maintenance manual. We also supply a training DVD for crew showing proper operation and maintenance procedures.





Spare parts available for incinerators supplied since 1974



Agent:		



Atlas Incinerators A/S Masnedoevej 73 · DK-4760 Vordingborg · Denmark Phone +45 5534 6655 · Fax +45 5537 6633 atlas@atlasinc.dk · www.atlasinc.dk

